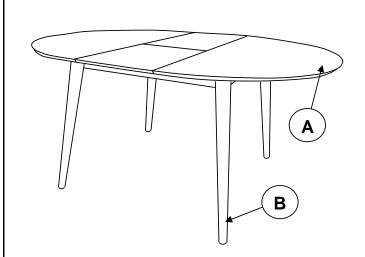


## **ASSEMBLY INSTRUCTIONS**

## **MODEL: BOSCO ROUND EXTENSION TABLE**

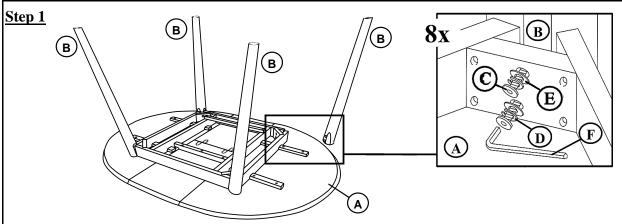
## **Important note:**

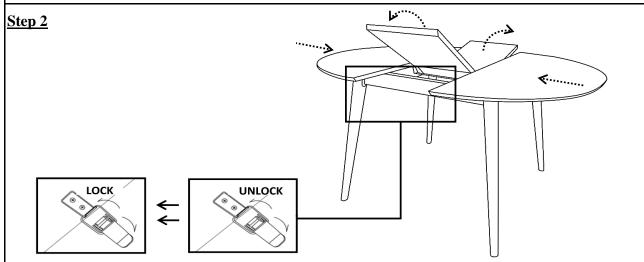
- \* Place all wooden parts on a clean and smooth surface such as a rug or carpet to avoid the parts from being scratched.
- \* Before you begin, kindly follow the assembly instructions step by step.



| Part List |             |       |  |
|-----------|-------------|-------|--|
| No.       | Description | Qty   |  |
| A         | Table Top   | 1 pc  |  |
| В         | Table Leg   | 4 pcs |  |

| Hardware List |                        |          |       |  |
|---------------|------------------------|----------|-------|--|
| No.           | Description            |          | Qty   |  |
| C             | M8 X 70mm<br>JCBB Bolt | <b>©</b> | 8 pcs |  |
| D             | 5/16 Spring Washer     | >        | 8 pcs |  |
| E             | 5/16 Flat Washer       | 9        | 8 pcs |  |
| F             | M5 Allen Key           |          | 1 pc  |  |





MADE IN MALAYSIA Page 1 of 1